# Middlesex County

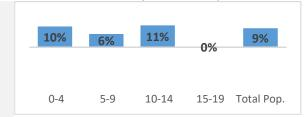
### **DEMOGRAPHICS**

#### POPULATION, CHILD POPULATION

#### POPULATION AS OF 2021 CENSUS

AGE	# Middlesex	% Middlesex
0-4	4,280	5.48%
5-9	4,790	6.13%
10-14	5,030	6.44%
15-19	4,650	5.95%
TOTAL POP.	78.110	100.00%

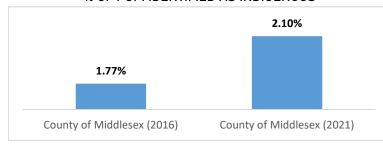
## PERCENTAGE POPULATION CHANGE BY AGE GROUP (2016 TO 2021)

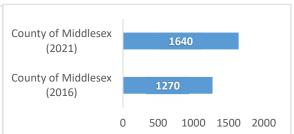


#### **INDIGENOUS IDENTITY**

#### % OF POP. IDENTIFIED AS INDIGENOUS

#### # OF POP. IDENTIFIED AS INDIGENOUS

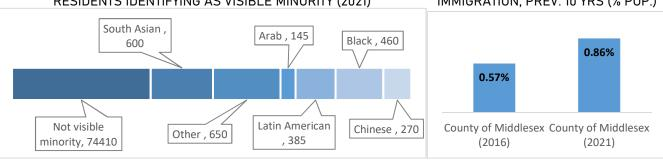




#### IMMIGRATION AND DIVERSITY

#### RESIDENTS IDENTIFYING AS VISIBLE MINORITY (2021)

#### IMMIGRATION, PREV. 10 YRS (% POP.)



#### **LANGUAGE**

#### LANGUAGES SPOKEN MOST OFTEN AT HOME

#### % OF POP. WITH NO KNOWLEDGE OF ENGLISH OR FRENCH

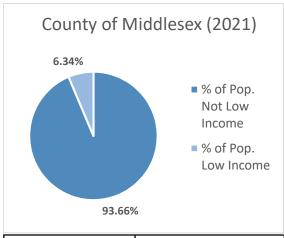


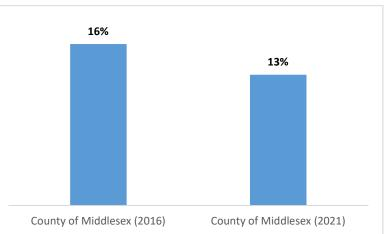
#### INCOME AND HOUSEHOLD CHARACTERISTICS

#### **INCOME INEQUALITY**

% POP. LIVING IN LOW INCOME, BASED ON LOW-INCOME AFTER TAX (LIM-AT) MEASURE

% OF HOUSEHOLDS SPENDING 30% OR MORE OF HOUSEHOLD INCOME ON HOUSING

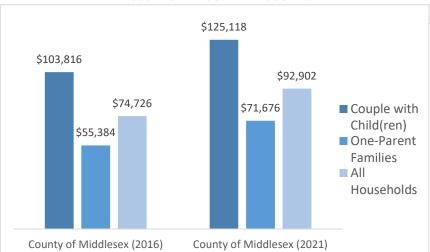


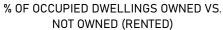


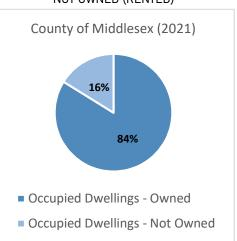
% AGE 0-6 IN LOW	% OF AGE 0-18 IN LOW
INCOME	INCOME
7.42%	6.38%

#### **INCOME AND CENSUS FAMILY TYPES**

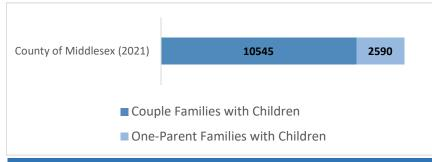
MEDIAN HOUSEHOLD INCOME BY HOUSEHOLD TYPE



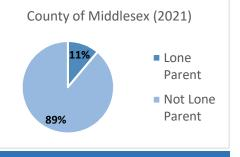




#### FAMILIES WITH CHILDREN - COUPLE AND SINGLE PARENT

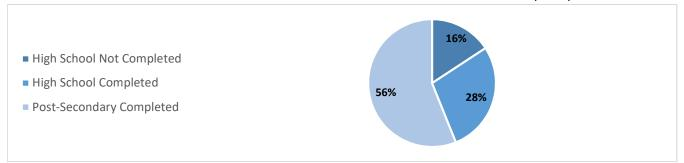


#### % OF FAMILIES THAT ARE LONE PARENT

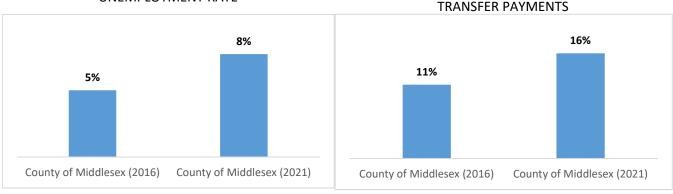


#### **EDUCATION**

#### HIGHEST LEVEL OF EDUCATION COMPLETED - COUNTY OF MIDDLESEX (2021)

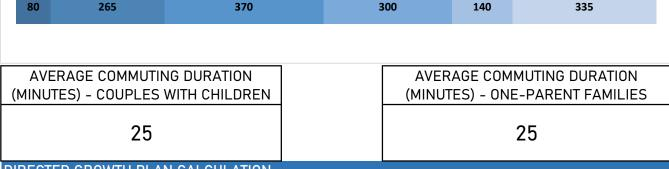


# LABOUR UNEMPLOYMENT PERCENTAGE OF HOUSEHOLD INCOME FROM GOV. **UNEMPLOYMENT RATE**





# TIME LEAVING FOR WORK - ONE-PARENT FAMILIES (COUNTY 2021)



**DIRECTED GROWTH PLAN CALCULATION** 

INDICATOR	PRESENCE
INCREMENTAL 0-4 YR SPACES REQUIRED (37% BENCHMARK)	611
% FRENCH MOST SPOKEN AT HOME	0.15%
INDIGENOUS IDENTITY %	2.10%
% NO ENGLISH OR FRENCH	0.41%
% 2011-2021 IMMIGRATION	0.86%

Presence of indicators are considered at the municipal level in the calculation of Directed Growth priority rankings, wherein a higher presence of an indicator corresponds to a higher ranking (1 being the highest ranking).

County-wide averages (as of November 2021) have been provided here for illustrative purposes. Individuals interested in applying through the Directed Growth Plan are encouraged to reach out to the County directly. Demographic statistics for the municipality in which you plan to open a licensed child care centre may then be provided to you by the County, or can be found online at:

https://www12.statcan.gc.ca/census-recensement/2021/dp-pd/prof/index.cfm?Lang=E